Pedro de Camargo Neto Des Moines, Iowa October 17, 2008

# How did Brazil become the agricultural and trade powerhouse

#### World Food Prize Symposium

Agriculture & Development: the next fifty years Developing Countries Untapped Economic Growth

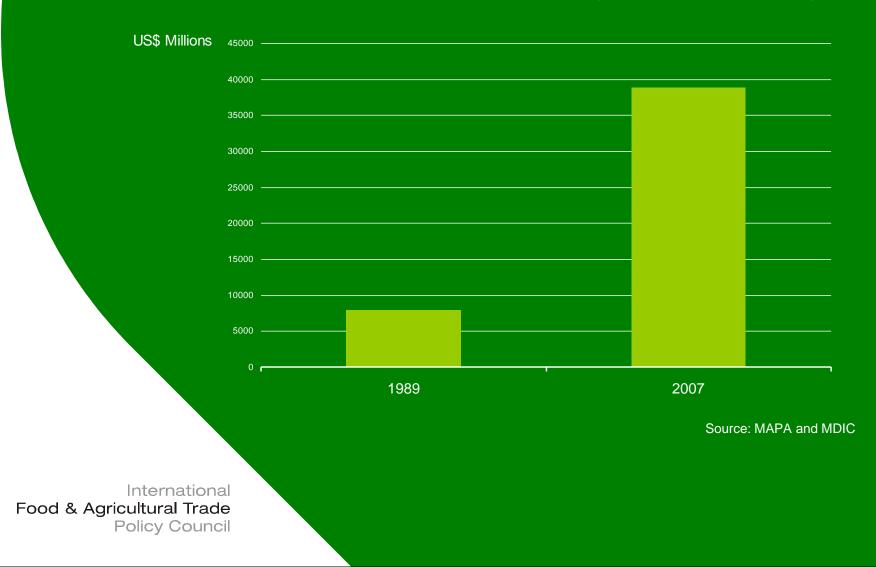
### Brazil in the World Ranking

Main Products	Brazil – World Ranking		Participation in World Trade
	Production	Exports	
Sugar	1 <sup>st</sup>	1 <sup>st</sup>	41%
Coffee	1 <sup>st</sup>	1 <sup>st</sup>	23%
Orange Juice	1 <sup>st</sup>	1 <sup>st</sup>	83%
Ethanol	2 <sup>nd</sup>	1 <sup>st</sup>	-
Tobacco	2 <sup>nd</sup>	1 <sup>st</sup>	27%
Soybean Complex	2 <sup>nd</sup>	1 <sup>st</sup>	39%
Beef	2 <sup>nd</sup>	1 <sup>st</sup>	33%
Poultry	2 <sup>nd</sup>	1 <sup>st</sup>	39%
Corn	3 <sup>rd</sup>	3 <sup>rd</sup>	10%
Pork	3 <sup>rd</sup>	4 <sup>th</sup>	15%

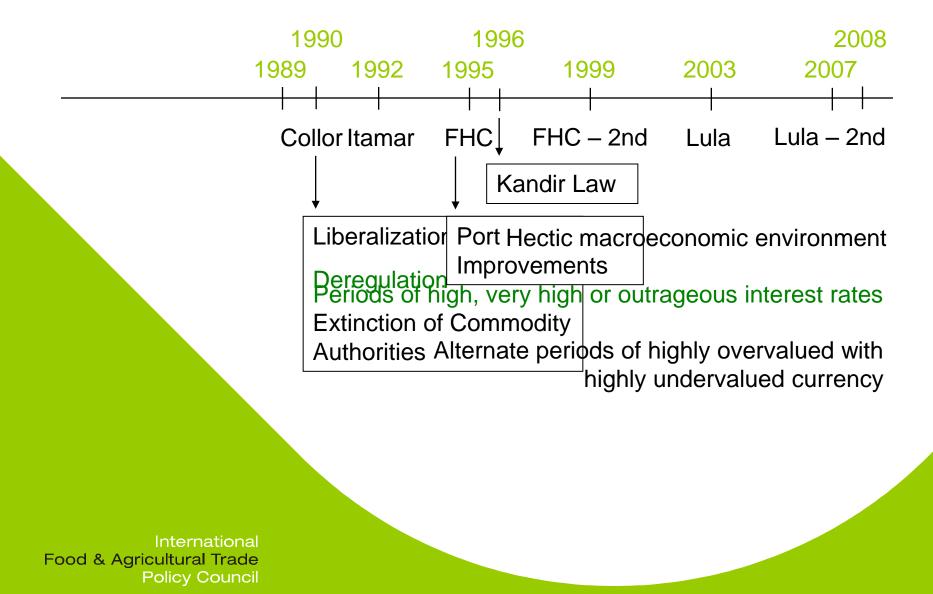
Source: CNA

#### **Brazilian Exports of Agribusiness**

Yearly Growth: 9.2% per year



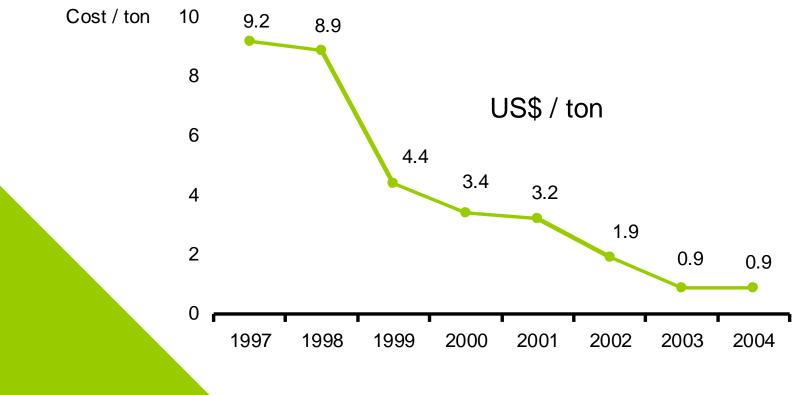
### **Political Scenario**



#### Liberalization

	Import Duties in:	1989	2007
	Medium Duties	35.50%	11.46%
	Minimum Duties	0%	0%
	Maximum Duties	105%	35%
	Fertilizers	0 – 20%	0-6%
			Source: IRS of Brazil
Internatio Food & Agricultural Tra			
Policy Cou			

#### Reducing cost of agriculture policy



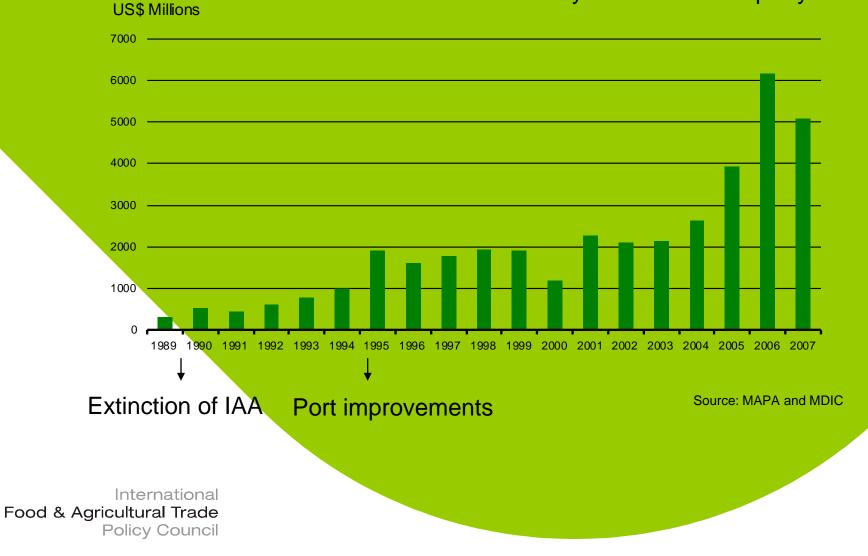
Source: MAPA and CONAB

#### **Port Improvements**

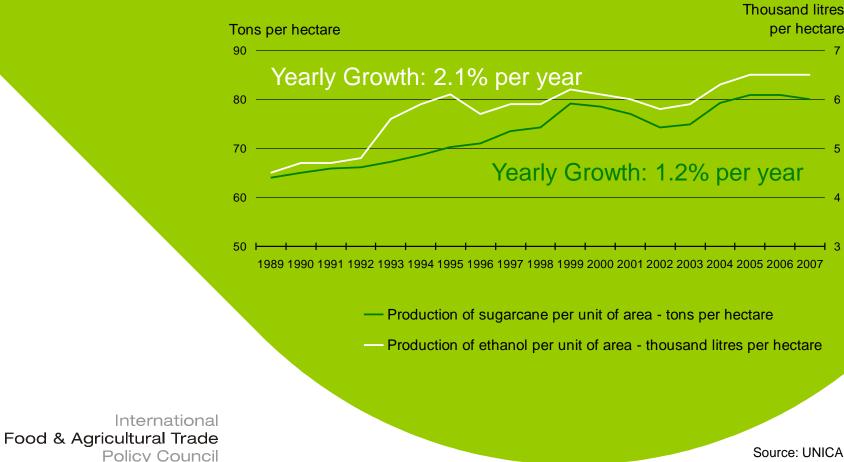
- Before 1995, 8 containers were shipped per hour in Brazilian ports, and currently the index has increased to 50 containers per hour. (Source: ABRATEC)
- Construction of private terminals for shipping soybeans and sugar.

#### **Exports of Sugar**

Yearly Growth: 16.9% per year

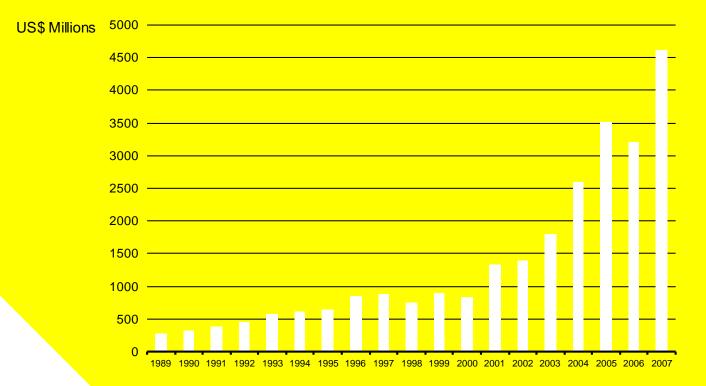


### **Agricultural and Industrial Productivity:** Sugarcane and Ethanol



#### **Poultry Exports**

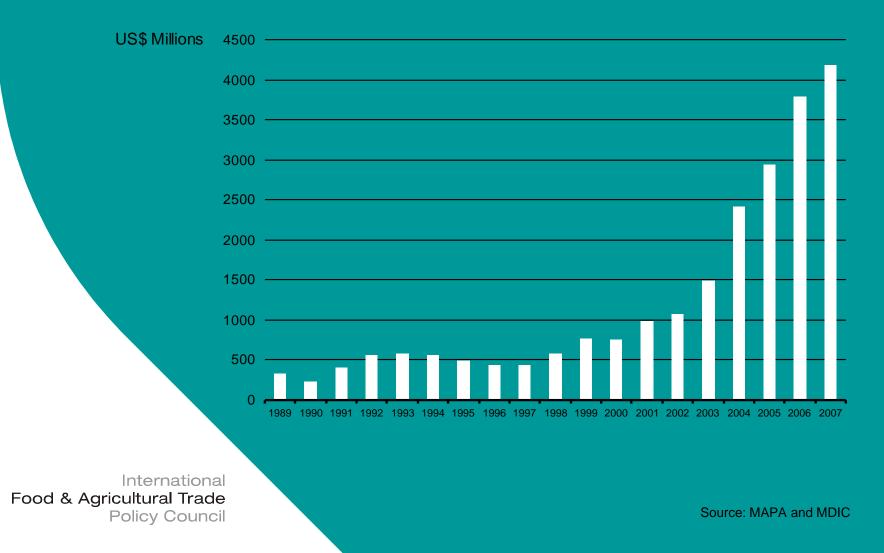
#### Yearly Growth: 17.1% per year



Source: MAPA and MDIC

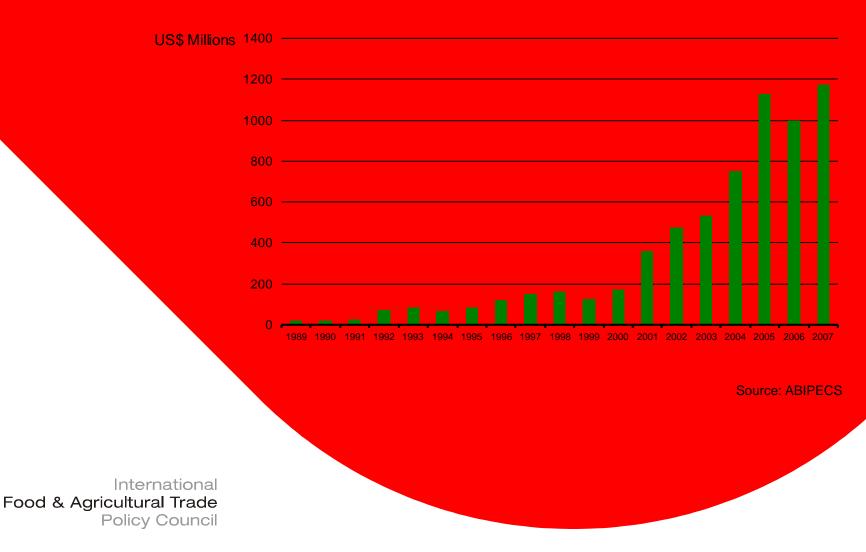
### **Beef Exports**

Yearly Growth: 15.2% per year

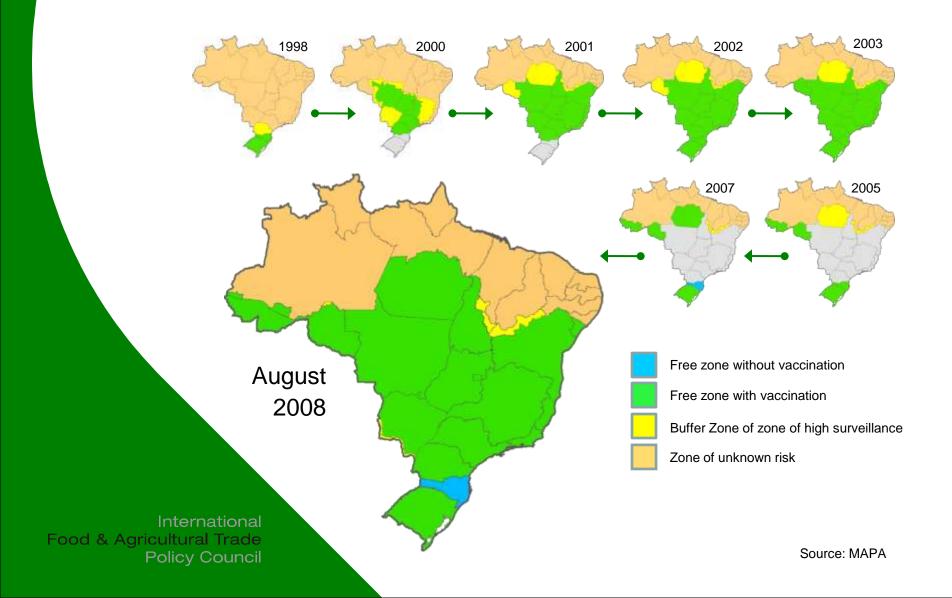


### **Pork Exports**

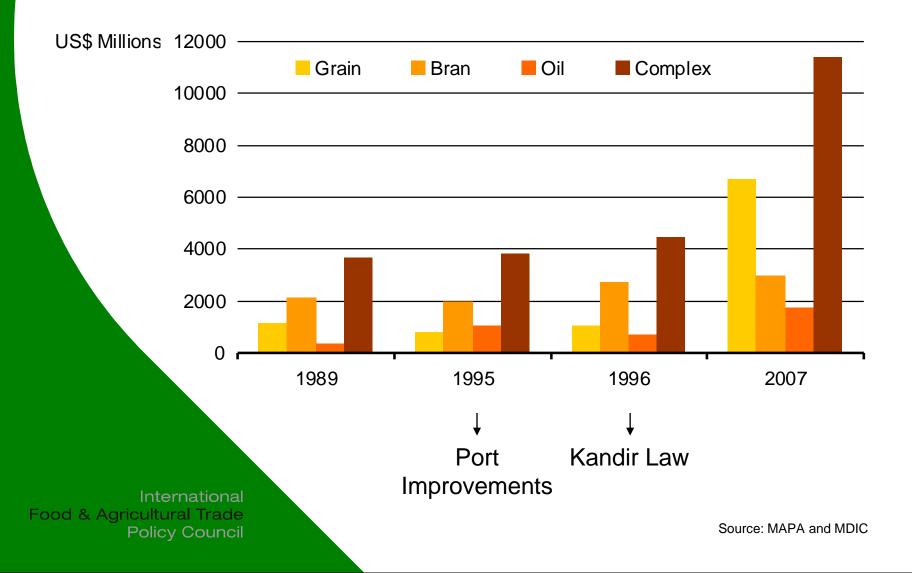
#### Yearly Growth: 25.6% per year



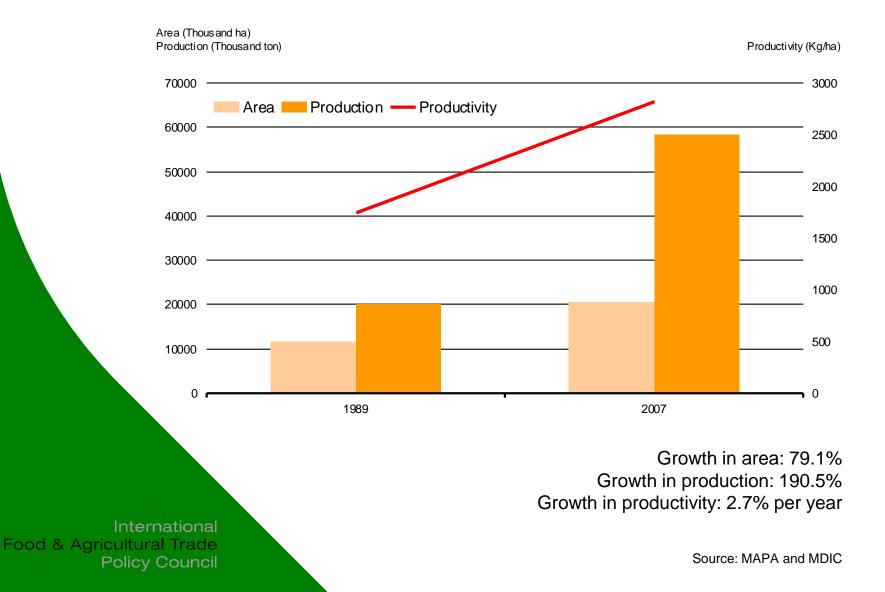
#### Foot and Mouth Disease Progress



### Soybean Complex Exports







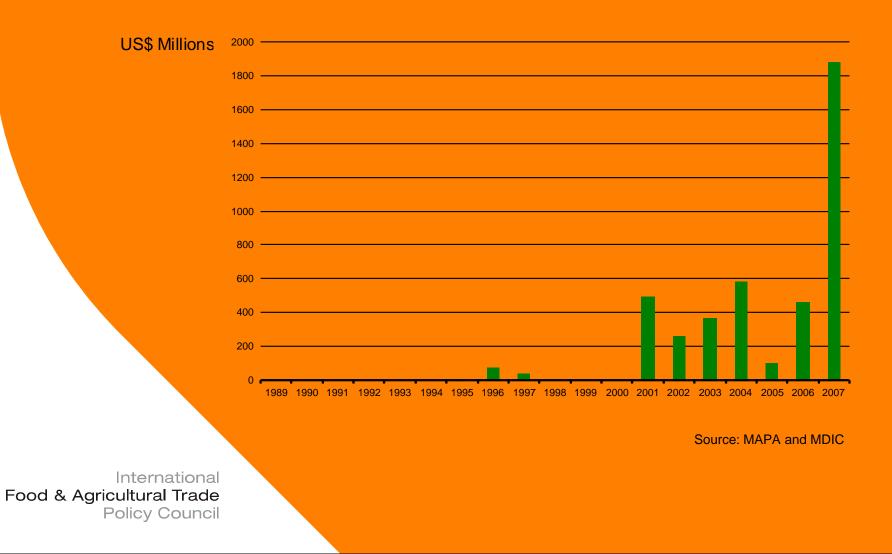


Human Resources

- Educated •
- Entrepreneurship •
- Culture in farming •

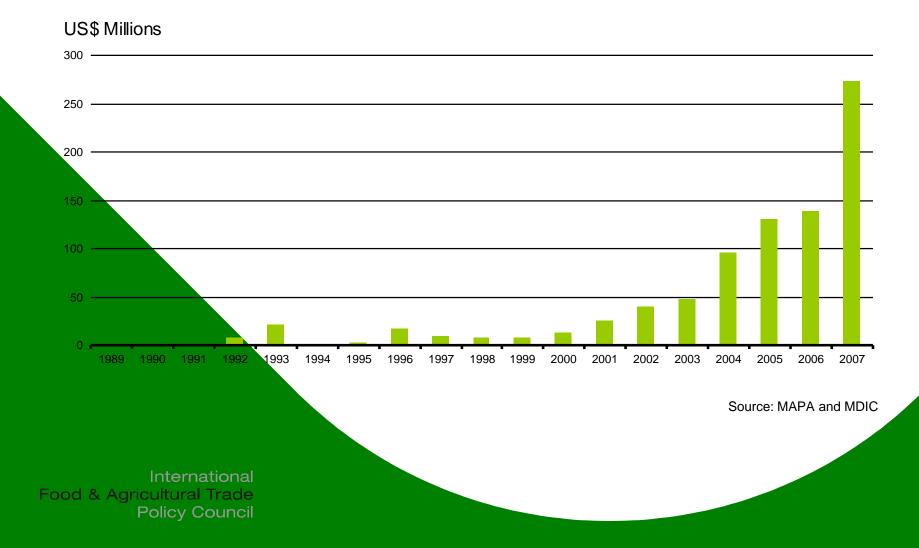
#### **Corn Exports**

Yearly Growth: 66.2% per year



### **Dairy Exports**

Yearly Growth: 34.0% per year



#### **Future**

## "More of the Same"

Tax reform Port improvements Solution for transportation Consolidation of agriculture and livestock sanitary issues Agriculture and livestock research

### Pedro de Camargo Neto

#### Des Moines, Iowa

October 17, 2008

#### World Food Prize Symposium

Agriculture & Development: the next fifty years Developing Countries Untapped Economic Growth